Catalog # CDA-C82E7



Synonym

CD8A,CD8,Leu2,MAL,p32

Source

Biotinylated Cynomolgus CD8 alpha Protein, His,Avitag(CDA-C82E7) is expressed from human 293 cells (HEK293). It contains AA Asn 63 - Asp 223 (Accession # <u>XP_005575419.2</u>).

Predicted N-terminus: Asn 63

Molecular Characterization

CD8A(Asn 63 - Asp 223) XP_005575419.2 Poly-his Avi

This protein carries a polyhistidine tag at the C-terminus, followed by an Avi tag (AvitagTM).

The protein has a calculated MW of 21.3 kDa. The protein migrates as 30-33 kDa when calibrated against <u>Star Ribbon Pre-stained Protein Marker</u> under reducing (R) condition (SDS-PAGE) due to glycosylation.

Labeling

Biotinylation of this product is performed using Avitag[™] technology. Briefly, the single lysine residue in the Avitag is enzymatically labeled with biotin.

Protein Ratio

Passed as determined by the HABA assay / binding ELISA.

Endotoxin

Less than 1.0 EU per μg by the LAL method.

Purity

>90% as determined by SDS-PAGE.

>90% as determined by SEC-MALS.

Formulation

Lyophilized from 0.22 μ m filtered solution in PBS, pH7.4 with trehalose as protectant.

Contact us for customized product form or formulation.

Reconstitution

Please see Certificate of Analysis for specific instructions.

For best performance, we strongly recommend you to follow the reconstitution protocol provided in the CoA.

Storage

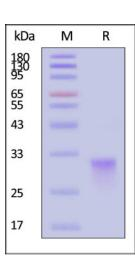
For long term storage, the product should be stored at lyophilized state at -20°C or lower.

Please avoid repeated freeze-thaw cycles.

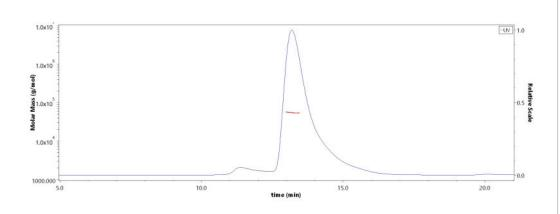
This product is stable after storage at:

- -20°C to -70°C for 12 months in lyophilized state;
- -70°C for 3 months under sterile conditions after reconstitution.

SDS-PAGE



SEC-MALS



Biotinylated Cynomolgus CD8 alpha Protein, His,Avitag on SDS-PAGE under reducing (R) condition. The gel was stained with Coomassie Blue. The purity of the protein is greater than 90% (With <u>Star Ribbon Pre-stained Protein</u> <u>Marker</u>).

Bioactivity-ELISA

The purity of Biotinylated Cynomolgus CD8 alpha Protein, His,Avitag (Cat. No. CDA-C82E7) is more than 90% and the molecular weight of this protein is around 50-60 kDa verified by SEC-MALS. Report

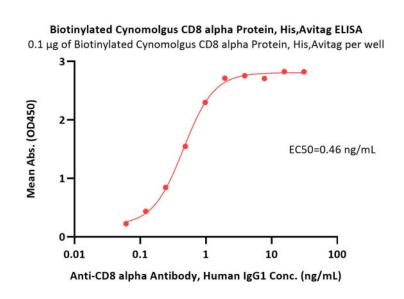


>>> www.acrobiosystems.com

8/8/2024



Catalog # CDA-C82E7



Immobilized Biotinylated Cynomolgus CD8 alpha Protein, His,Avitag (Cat. No. CDA-C82E7) at 1 μ g/mL (100 μ L/well) on streptavidin (Cat. No. STN-N5116) precoated (0.5 μ g/well) plate can bind Anti-CD8 alpha Antibody, Human IgG1 with a linear range of 0.06-1 ng/mL (QC tested).

Background

Integral membrane glycoprotein that plays an essential role in the immune response and serves multiple functions in responses against both external and internal offenses. Interacts simultaneously with the T-cell receptor (TCR) and the MHC class I proteins presented by antigen presenting cells (APCs). In turn, recruits the Src kinase LCK to the vicinity of the TCR-CD3 complex. In NK-cells, the presence of CD8A homodimers at the cell surface provides a survival mechanism allowing conjugation and lysis of multiple target cells. CD8A homodimer molecules also promote the survival and differentiation of activated lymphocytes into memory CD8 T-cells.

Clinical and Translational Updates



>>> www.acrobiosystems.com

