Human IgG1 (L234A, L235A) Kappa Isotype Control (mAb, carrier free, MALS verified)

Catalog # DNP-C18P1



Source

Human IgG1 (L234A, L235A) Kappa Isotype Control (mAb) is a chimeric>90monoclonal antibody recombinantly expressed from HEK293, which combines>95the variable region of a mouse monoclonal antibody with Human constantPutdomain.Put

Isotype

Human IgG1(L234A,L235A) | Human Kappa

Conjugate

Unconjugated

Antibody Type

Recombinant Monoclonal

Reactivity

Human

Specificity

This product is a specific antibody specifically reacts with DNP.

Application

Application

ELISA

0.1-60 ng/mL

Recommended Usage

Purity

>90% as determined by SDS-PAGE.

>95% as determined by SEC-MALS.

Purification

Protein A purified/ Protein G purified

Formulation

Lyophilized from 0.22 μ m filtered solution in PBS, pH7.4 with trehalose as protectant.

Contact us for customized product form or formulation.

Reconstitution

Please see Certificate of Analysis for specific instructions.

For best performance, we strongly recommend you to follow the reconstitution protocol provided in the CoA.


Storage

Please avoid repeated freeze-thaw cycles.

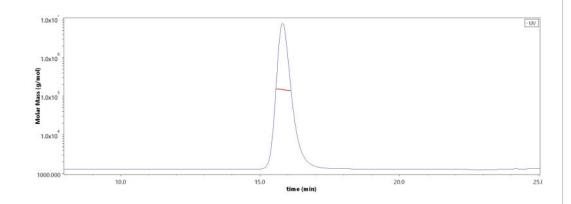
This product is stable after storage at:

- -20°C to -70°C for 12 months in lyophilized state;
- -70°C for 3 months under sterile conditions after reconstitution.

SDS-PAGE



SEC-MALS



Human IgG1 (L234A, L235A) Kappa Isotype Control (mAb) on SDS-PAGE

The purity of Human IgG1 (L234A, L235A) Kappa Isotype Control (mAb)

under reducing (R) condition. The gel was stained with Coomassie Blue. The purity of the protein is greater than 90%.

Bioactivity-ELISA

(Cat. No. DNP-C18P1) is more than 95% and the molecular weight of this protein is around 135-155 kDa verified by SEC-MALS. Report

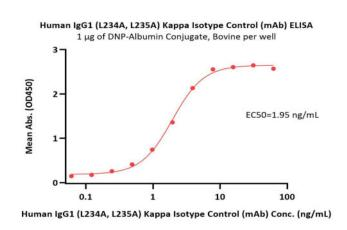


>>> www.acrobiosystems.com





Catalog # DNP-C18P1



Immobilized DNP-Albumin Conjugate, Bovine at 10 μ g/mL (100 μ L/well) can bind Human IgG1 (L234A, L235A) Kappa Isotype Control (mAb) (Cat. No. DNP-C18P1) with a linear range of 0.1-4 ng/mL (QC tested).

Background

A hapten is a small molecule that can elicit an immune response only when conjugated with a large carrier such as a protein. Typical haptens include drugs, urushiol, quinone, steroids, etc. Peptides and non-protein antigens usually need conjugating to a carrier protein (such as BSA (bovine serum albumin) or KLH (keyhole limpet hemocyanin) to become good immunogens). Additionally, haptens should be administered with an adjuvant to ensure a high quality immune response. It is important that the hapten design (preserving greatly the chemical structure and spatial conformation of target compound), selection of the appropriate carrier protein and the conjugation method are key conditions for the desired specificity anti-hapten antibodies. We design anti-hapten antibodies based on the HaptenDB information.

Clinical and Translational Updates



>>> www.acrobiosystems.com

