Catalog # GP3-H52H5



Synonym

GPC3,OCI5,Glypican-3,GTR2-2,MXR7,DGSX,SDYS,SGB,SGBS,SGBS1

Source

Human Glypican 3 (359-559) Protein, His Tag(GP3-H52H5) is expressed from human 293 cells (HEK293). It contains AA Ser 359 - His 559 (Accession # <u>P51654-1</u>).

Molecular Characterization

This protein carries a polyhistidine tag at the C-terminus.

The protein has a calculated MW of 24.7 kDa. The protein migrates as 31-35 kDa when calibrated against <u>Star Ribbon Pre-stained Protein Marker</u> under reducing (R) condition (SDS-PAGE) due to glycosylation.

Endotoxin

Less than 1.0 EU per μg by the LAL method.

Purity

>90% as determined by SDS-PAGE.

>90% as determined by SEC-MALS.

Formulation

Lyophilized from 0.22 μ m filtered solution in PBS, pH7.4 with trehalose as protectant.

Contact us for customized product form or formulation.

Reconstitution

Please see Certificate of Analysis for specific instructions.

For best performance, we strongly recommend you to follow the reconstitution protocol provided in the CoA.

Storage

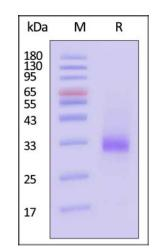
For long term storage, the product should be stored at lyophilized state at -20°C or lower.

Please avoid repeated freeze-thaw cycles.

This product is stable after storage at:

- -20°C to -70°C for 12 months in lyophilized state;
- -70°C for 3 months under sterile conditions after reconstitution.

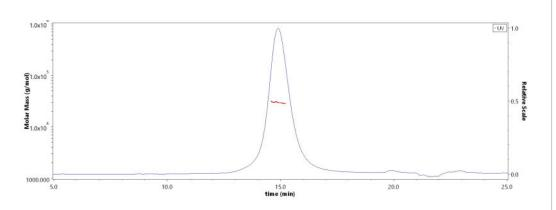
SDS-PAGE



Human Glypican 3 (359-559) Protein, His Tag on SDS-PAGE under reducing (R) condition. The gel was stained with Coomassie Blue. The purity of the protein is greater than 90% (With <u>Star Ribbon Pre-stained Protein Marker</u>).

SEC-MALS

<u>Report</u>



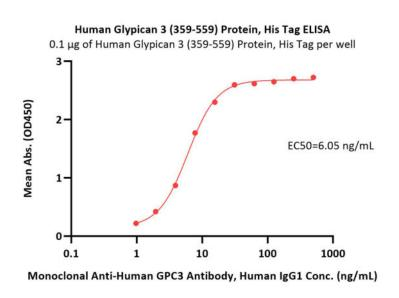
The purity of Human Glypican 3 (359-559) Protein, His Tag (Cat. No. GP3-H52H5) is more than 90% and the molecular weight of this protein is around 24-38 kDa verified by SEC-MALS.



Bioactivity-ELISA



Catalog # GP3-H52H5



Immobilized Human Glypican 3 (359-559) Protein, His Tag (Cat. No. GP3-H52H5) at 1 μ g/mL (100 μ L/well) can bind Monoclonal Anti-Human GPC3 Antibody, Human IgG1 with a linear range of 1-15 ng/mL (QC tested).

Background

Glypican-3 (GPC3) is also known as Intestinal protein OCI-5, GTR2-2, MXR7, which belongs to the glypican family. Glypican 3 / GPC-3 is highly expressed in lung, liver and kidney. Glypican-3 inhibits the dipeptidyl peptidase activity of DPP4. Glypican-3 may be involved in the suppression/modulation of growth in the predominantly mesodermal tissues and organs, and also may play a role in the modulation of IGF2 interactions with its receptor and thereby modulate its function.

Clinical and Translational Updates



>>> www.acrobiosystems.com

4/19/2024