## PE-Labeled Human HLA-A\*03:01&B2M Tetramer Protein (Peptide free)

Catalog # HLM-HP2H6



#### Source

PE-Labeled Human HLA-A\*03:01&B2M Tetramer Protein(HLM-HP2H6) is expressed from human 293 cells (HEK293). It contains AA Gly 25 - Thr 305 (HLA-A\*03:01) & Ile 21 - Met 119 (B2M) (Accession # P04439-1 (HLA-A\*03:01) & P61769 (B2M)).

Predicted N-terminus: Gly 25 & Ile 21

#### **Molecular Characterization**

PE-Labeled Human HLA-A\*03:01&B2M Tetramer Protein is assembled by biotinylated monomer (HLM-H82Ey) and PE-labeled streptavidin.

Biotinylated Human HLA-A\*03:01&B2M Monomer Protein is produced by coexpression of HLA and B2M. This Protein carries a polyhistidine tag at the Cterminus, followed by an Avi tag (Avitag<sup>TM</sup>).

## Conjugate

PE

Excitation Wavelength: 488 nm / 561 nm

Emission Wavelength: 575 nm

#### **Endotoxin**

Less than 1.0 EU per µg by the LAL method.

#### **Formulation**

Lyophilized from  $0.22~\mu m$  filtered solution in PBS, 1% BSA, pH7.4 with trehalose as protectant.

Contact us for customized product form or formulation.

#### Reconstitution

Please see Certificate of Analysis for specific instructions.

For best performance, we strongly recommend you to follow the reconstitution protocol provided in the CoA.

#### Storage

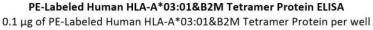
For long term storage, the product should be stored at lyophilized state at -20°C or lower.

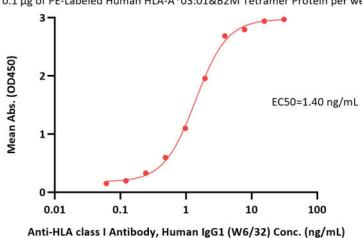
Please protect from light and avoid repeated freeze-thaw cycles.

This product is stable after storage at:

- -20°C to -70°C for 12 months in lyophilized state;
- -70°C for 3 months under sterile conditions after reconstitution.

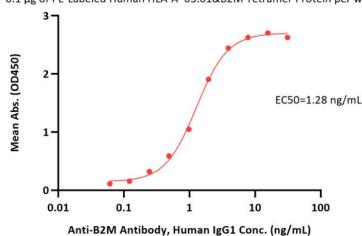
# **Bioactivity-ELISA**





Immobilized PE-Labeled Human HLA-A\*03:01&B2M Tetramer Protein (Cat. No. HLM-HP2H6) at 1  $\mu$ g/mL (100  $\mu$ L/well) can bind Anti-HLA class I Antibody, Human IgG1 (W6/32) with a linear range of 0.06-4 ng/mL (QC tested).

# PE-Labeled Human HLA-A\*03:01&B2M Tetramer Protein ELISA 0.1 μg of PE-Labeled Human HLA-A\*03:01&B2M Tetramer Protein per well



Immobilized PE-Labeled Human HLA-A\*03:01&B2M Tetramer Protein (Cat. No. HLM-HP2H6) at 1  $\mu$ g/mL (100  $\mu$ L/well) can bind Anti-B2M Antibody, Human IgG1 with a linear range of 0.06-2 ng/mL (Routinely tested).

#### **Clinical and Translational Updates**





