Biotinylated Monoclonal Anti-IFNγ Antibody, Human IgG1 (13E6H4) (MALS verified)

Catalog # IFN-BM411



Source

Biotinylated Monoclonal Anti-IFN γ Antibody, Human IgG1 (13E6H4) is a chimeric monoclonal antibody recombinantly expressed from HEK293, which combines the variable region of a mouse monoclonal antibody with Human constant domain.

Clone

13E6H4

Isotype

Human IgG1/kappa

Conjugate

Biotin

Antibody Type

Recombinant Monoclonal

Reactivity

Human

Immunogen

Recombinant Human IFN γ is expressed from human HEK293 cells.

Specificity

This product is a specific antibody specifically reacts with IFN- γ , Human. No cross-reactivity is detected with other human cytokines, including IL-2, IL-4, IL-6, IL-10, GM-CSF and TNF-alpha.

0.1-50 mg/mL

Application

Application Recommended Usage

ELISA

Purity

>95% as determined by SDS-PAGE.

>90% as determined by SEC-MALS.

Purification

Protein A purified/ Protein G purified

Formulation

Lyophilized from 0.22 μ m filtered solution in PBS, pH7.4 with trehalose as protectant.

Contact us for customized product form or formulation.

Reconstitution

Please see Certificate of Analysis for specific instructions.

For best performance, we strongly recommend you to follow the reconstitution protocol provided in the CoA.

Storage

For long term storage, the product should be stored at lyophilized state at -20°C or lower.

Please avoid repeated freeze-thaw cycles.

This product is stable after storage at:

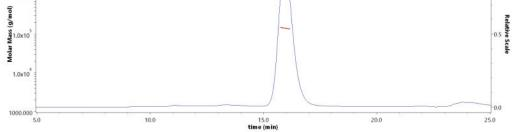
- -20°C to -70°C for 12 months in lyophilized state;
- -70°C for 3 months under sterile conditions after reconstitution.

SDS-PAGE

SEC-MALS

1.0x10








>>> www.acrobiosystems.com

9/14/2024



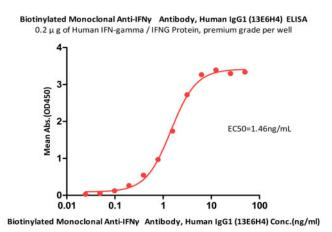
Catalog # IFN-BM411



The purity of Biotinylated Monoclonal Anti-IFNγ Antibody, Human IgG1 (13E6H4) (Cat. No. IFN-BM411) is more than 90% and the molecular weight of this protein is around 135-155 kDa verified by SEC-MALS. <u>Report</u>

Biotinylated Monoclonal Anti-IFNγ Antibody, Human IgG1 (13E6H4) on SDS-PAGE under reducing (R) condition. The gel was stained with Coomassie Blue. The purity of the protein is greater than 95%.

Bioactivity-ELISA



Immobilized Human IFN-gamma, premium grade (Cat. No. IFG-H4211) can bind Biotinylated Monoclonal Anti-IFNγ Antibody, Human IgG1 (13E6H4) (Cat. No. IFN-BM411) with a linear range of 0.02-50 ng/mL (QC tested).

Background

Interferon-gamma (IFN-γ/IFNG) is a dimerized soluble cytokine that is the only member of the type II class of interferon. This interferon was originally called macrophage-activating factor, a term now used to describe a larger family of proteins to which IFN-γ belongs. IFN-gamma has been used in a wide variety of clinical indications. Interferon-gamma (IFNgamma) is a central regulator of the immune response and signals via the Janus Activated Kinase (JAK)-Signal Transducer and Activator of Transcription (STAT) pathway. Interferon gamma has broader roles in activation of innate and adaptive immune responses to viruses and tumors, in part through upregulating transcription of genes involved in cell cycle regulation, apoptosis, and antigen processing/presentation. Despite this, rodent and human trophoblast cells show dampened responses to IFNG that reflect the resistance of these cells to IFNG-mediated activation of major histocompatibility complex (MHC) class II transplantation antigen expression.

Clinical and Translational Updates



>>> www.acrobiosystems.com

9/14/2024