



## Synonym

IL21,Za11,Interleukin-21

#### Source

Human IL-21, premium grade(IL1-H5213) is expressed from human 293 cells (HEK293). It contains AA Gln 30 - Ser 162 (Accession # Q9HBE4-1). Predicted N-terminus: Gln 30

Human IL-21, premium grade (IL1-H5213), designed for preclinical stage, has the same activity and performance with GMP Human IL-21 (GMP-L21H25), which enables a seamless transition from preclinical development to clinical phases. Premium Grade product offer a cost efficient alternative of GMP Grade products for the early development phase when safety of raw materials is not top priority. By using Premium Grade products in early development phase, you can transition easily into clinical and commercial phase without need to revalidate the raw materials and modify manufacturing

## **Molecular Characterization**

IL-21(Gln 30 - Ser 162) **Q9HBE4-1** 

This protein carries no "tag".

The protein has a calculated MW of 15.5 kDa. The protein migrates as 16 kDa±3 kDa when calibrated against Star Ribbon Pre-stained Protein Marker under reducing (R) condition (SDS-PAGE) due to glycosylation.

## **Endotoxin**

Less than 0.01 EU per µg by the LAL method.

## **Host Cell Protein**

 $< 0.5 \text{ ng/}\mu\text{g}$  of protein tested by ELISA.

## **Host Cell DNA**

<0.02 ng/µg of protein tested by qPCR.

## **Sterility**

Negative

## Mycoplasma

Negative.

#### **Purity**

>95% as determined by SDS-PAGE.

>95% as determined by SEC-HPLC.

#### **Formulation**

Lyophilized from 0.22 µm filtered solution in PBS, pH7.4 with trehalose as protectant.

Contact us for customized product form or formulation.

#### Reconstitution

Please see Certificate of Analysis for specific instructions.

For best performance, we strongly recommend you to follow the reconstitution protocol provided in the CoA.

#### **Storage**


For long term storage, the product should be stored at lyophilized state at -20°C or lower.

Please avoid repeated freeze-thaw cycles.

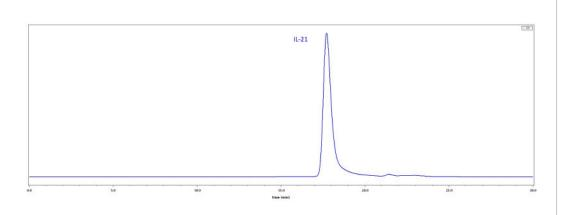
This product is stable after storage at:

- -20°C to -70°C for 12 months in lyophilized state;
- -70°C for 3 months under sterile conditions after reconstitution.

## **SDS-PAGE**



# **SEC-HPLC**



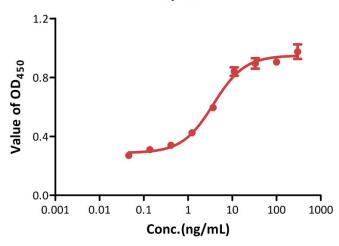




Human IL-21, premium grade on SDS-PAGE under reducing (R) condition. The gel was stained with Coomassie Blue. The purity of the protein is greater than 95% (With Star Ribbon Pre-stained Protein Marker).

**Bioactivity-Bioactivity CELL BASE** 

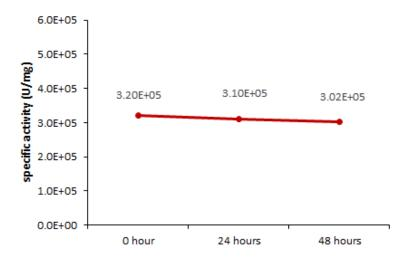
Human IL-21,premium grade stimulates secretion of IFN-γ by NK92



Human IL-21, premium grade (Cat. No. IL1-H5213) stimulates secretion of IFN- $\gamma$  by NK-92 human natural killer lymphoma cells stimulated with 10 ng/mL Human IL-15, premium grade (Cat. No. IL5-H4117). The specific activity of Human IL-21, premium grade (Cat. No. IL1-H5213) is > 1.00×10^5 U/mg (QC tested).

## **Bioactivity-Stability**

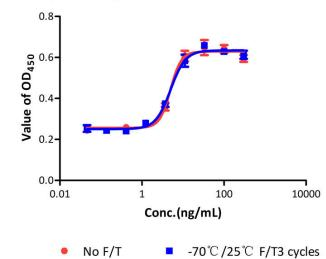
37°C Accelerated Stability (Reconstituted protein)



The Cell based assay shows that Human IL-21 Protein, premium grade (Cat. No. IL1-H5213) is stable at 37°C for 48 hours.

The purity of Human IL-21, premium grade (Cat. No. IL1-H5213) was greater than 95% as determined by SEC-HPLC.

Human IL-21,premium grade stimulates secretion of IFN-γ by NK92

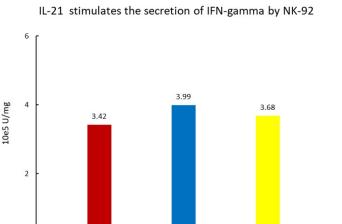


The Cell based assay shows that Human IL-21 Protein, premium grade (Cat. No. IL1-H5213) is stable after freezing and thawing 3 times.

## **Human IL-21 Protein, premium grade**

Catalog # IL1-H5213





GMP-Lot.2

The Cell based assay shows batch-to-batch consistency between Acro's GMP and PG IL-21.

PG

## Background

Interleukin-21 (IL-21) is a secreted protein which belongs to the IL-15 / IL-21 family. Interleukin-21 / IL-21 belongs to a family of cytokines that bind to a composite receptor consisting of a private receptor (IL21R) and the common cytokine receptor gamma chain (gamma(C)). Interleukin-21 / IL-21 impacts a number of cell types, including CD8+ memory T cells, NK cells and subsets of CD4 memory T cells. The IL-21R is widely distributed on lympho-haematopoietic cells. IL-21 is a pleiotropic cytokine produced by CD4+ T cells in response to antigenic stimulation. Its action generally enhances antigen-specific responses of immune cells. IL-21 promotes the anti-tumor activity of CD8+ T-cells and NK cells. IL-21 exerts its effect through binding to a specific type I cytokine receptor, IL-21R, which also contains the  $\gamma$  chain ( $\gamma$ c) found in other cytokine receptors including IL-2, IL-4, IL-7, IL-9 and IL-15. The IL-21/IL-21R interaction triggers a cascade of events which includes activation of the tyrosine kinases JAK1 and JAK3, followed by activation of the transcription factors STAT1 and STAT3.

## **Clinical and Translational Updates**

GMP-Lot.1

