Catalog # ILR-H82F6



Synonym

Interleukin-10 receptor subunit alpha,IL-10 receptor subunit alpha,IL-10R subunit alpha,IL-10RA,CDw210a,Interleukin-10 receptor subunit 1,IL-10R subunit 1,IL-10R1,CD210,IL10RA,IL10R

Source

Biotinylated Human IL-10 R alpha, Fc,Avitag(ILR-H82F6) is expressed from human 293 cells (HEK293). It contains AA His 22 - Asn 235 (Accession # <u>Q13651-1</u>).

Predicted N-terminus: His 22

Molecular Characterization

IL10RA(His 22 - Asn 235) Fc(Pro 100 - Lys 330) Q13651-1 P01857 Avi

This protein carries a human IgG1 Fc tag at the C-terminus, followed by an Avi tag (AvitagTM).

The protein has a calculated MW of 52.5 kDa. The protein migrates as 65-80 kDa under reducing (R) condition (SDS-PAGE) due to glycosylation.

Labeling

Biotinylation of this product is performed using $Avitag^{TM}$ technology. Briefly, the single lysine residue in the Avitag is enzymatically labeled with biotin.


Protein Ratio

Passed as determined by the HABA assay / binding ELISA.

Endotoxin

Less than 1.0 EU per μ g by the LAL method.

SDS-PAGE



Purity

>95% as determined by SDS-PAGE.

>90% as determined by SEC-MALS.

Formulation

Lyophilized from 0.22 µm filtered solution in 50 mM Tris, 100 mM Glycine, 25 mM Arginine, 150 mM NaCl, pH7.5 with trehalose as protectant.

Contact us for customized product form or formulation.

Reconstitution

Please see Certificate of Analysis for specific instructions.

For best performance, we strongly recommend you to follow the reconstitution protocol provided in the CoA.

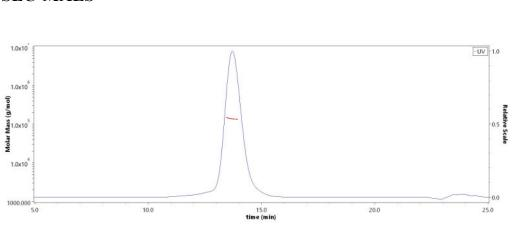
Storage

For long term storage, the product should be stored at lyophilized state at -20°C or lower.

Please avoid repeated freeze-thaw cycles.

This product is stable after storage at:

- -20°C to -70°C for 12 months in lyophilized state;
- -70°C for 3 months under sterile conditions after reconstitution.



SEC-MALS

Biotinylated Human IL-10 R alpha, Fc,Avitag on SDS-PAGE under reducing (R) condition. The gel was stained with Coomassie Blue. The purity of the protein is greater than 95%.

Bioactivity-ELISA

The purity of Biotinylated Human IL-10 R alpha, Fc,Avitag (Cat. No. ILR-H82F6) is more than 90% and the molecular weight of this protein is around 124-152 kDa verified by SEC-MALS. <u>Report</u>

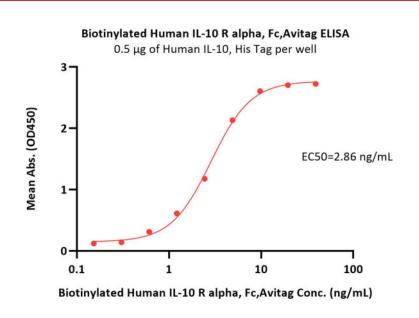


>>> www.acrobiosystems.com

7/12/2024

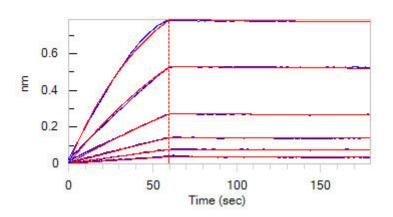


Catalog # ILR-H82F6



Immobilized Human IL-10, His Tag (Cat. No. IL0-H4248) at 5 μ g/mL (100 μ L/well) can bind Biotinylated Human IL-10 R alpha, Fc,Avitag (Cat. No. ILR-H82F6) with a linear range of 0.2-10 ng/mL (QC tested).

Bioactivity-BLI



Loaded Biotinylated Human IL-10 R alpha, Fc,Avitag (Cat. No. ILR-H82F6) on SA Biosensor, can bind Human IL-10, His Tag (Cat. No. IL0-H4248) with an affinity constant of 0.72 nM as determined in BLI assay (ForteBio Octet Red96e) (Routinely tested).

Background

Interleukin-10 receptor subunit alpha (IL-10 R alpha) is a cell surface receptor for the cytokine IL-10 that participates in IL-10 mediated anti-inflammatory functions, limiting excessive tissue disruption caused by inflammation. Upon binding to IL10, induces a conformational change in IL10RB, allowing IL10RB to bind IL10 as well.In turn, the heterotetrameric assembly complex, composed of two subunits of IL10RA and IL10RB, activates the kinases JAK1 and TYK2 that are constitutively associated with IL10RA and IL10RB respectively.These kinases then phosphorylate specific tyrosine residues in the intracellular domain in IL10RA leading to the recruitment and subsequent phosphorylation of STAT3.

Clinical and Translational Updates



>>> www.acrobiosystems.com

