

Synonym

NECTIN4, LNIR, PRR4, PVRL4

Source

Human Nectin-4, Fc Tag(NE4-H5255) is expressed from human 293 cells (HEK293). It contains AA Gly 32 - Ser 349 (Accession # Q96NY8-1). Predicted N-terminus: Gly 32

Molecular Characterization

Nectin-4(Gly 32 - Ser 349) Fc(Pro 100 - Lys 330)
Q96NY8-1 P01857

This protein carries a human IgG1 Fc tag at the C-terminus.

The protein has a calculated MW of 60.5 kDa. The protein migrates as 65-70 kDa under reducing (R) condition (SDS-PAGE) due to glycosylation.

Endotoxin

Less than $0.1 \; EU \; per \; \mu g$ by the LAL method.

Purity

>95% as determined by SDS-PAGE.

>90% as determined by SEC-MALS.

Formulation

Lyophilized from 0.22 µm filtered solution in

Tris with Glycine, Arginine and NaCl, pH7.5 with trehalose as protectant.

Contact us for customized product form or formulation.

Reconstitution

Please see Certificate of Analysis for specific instructions.

For best performance, we strongly recommend you to follow the reconstitution protocol provided in the CoA.

Storage


For long term storage, the product should be stored at lyophilized state at -20°C or lower.

Please avoid repeated freeze-thaw cycles.

This product is stable after storage at:

- -20°C to -70°C for 12 months in lyophilized state;
- -70°C for 3 months under sterile conditions after reconstitution.

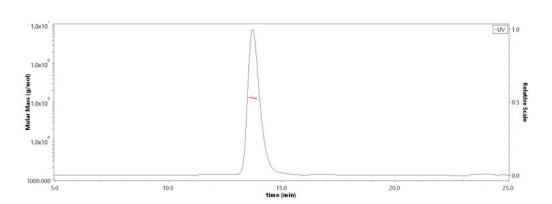
SDS-PAGE



Human Nectin-4, Fc Tag on SDS-PAGE under reducing (R) condition. The gel was stained with Coomassie Blue. The purity of the protein is greater than 95%.

Bioactivity-ELISA

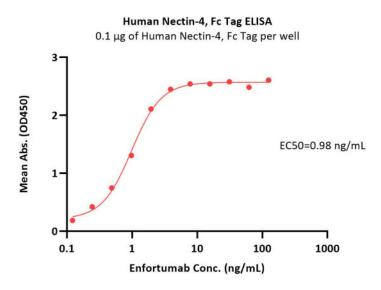
SEC-MALS



The purity of Human Nectin-4, Fc Tag (Cat. No. NE4-H5255) is more than 90% and the molecular weight of this protein is around 117-143 kDa verified by SEC-MALS.

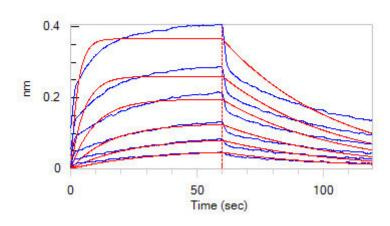
Report



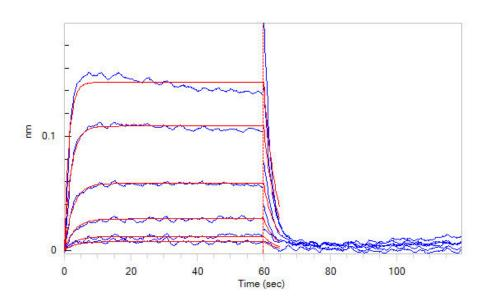


Immobilized Human Nectin-4, Fc Tag (Cat. No. NE4-H5255) at 1 μ g/mL (100 μ L/well) can bind Enfortumab with a linear range of 0.1-2 ng/mL (QC tested).

Bioactivity-BLI



Loaded Human Nectin-4, Fc Tag (Cat. No. NE4-H5255) on Protein A Biosensor, can bind Human Nectin-1, His Tag (Cat. No. PV1-H5223) with an affinity constant of 0.263 μ M as determined in BLI assay (ForteBio Octet Red96e) (Routinely tested).



Loaded Human Nectin-1, His Tag (Cat. No. PV1-H5223) on HIS1K Biosensor, can bind Human Nectin-4, Fc Tag (Cat. No. NE4-H5255) with an affinity constant of 2 μ M as determined in BLI assay (ForteBio Octet Red96e) (Routinely tested).

Background

Nectin-4 (gene name PVRL4, poliovirus receptor-like 4) is a 66 kDa type I transmembrane glycoprotein belonging to the Nectin family of Ig superfamily proteins. Nectins are cell adhesion molecules that play a key role in various biological processes such as polarity, proliferation, differentiation and migration, for epithelial, endothelial, immune and neuronal cells, during development and adult life. Nectin-4 is a tumor-associated antigen in 50%, 49% and 86% of breast, ovarian and lung carcinomas, respectively, mostly on tumors of bad prognosis. Its expression is not detected in the corresponding normal tissues.

Clinical and Translational Updates

