Catalog # SG5-H52H3



Synonym

CD33 antigen-like 3,SIGLEC-15,CD33L3,sialic acid-binding Ig-like lectin 15,Siglec15,Siglec-15

Source

Human Siglec-15, His Tag(SG5-H52H3) is expressed from human 293 cells (HEK293). It contains AA Phe 20 - Thr 263 (Accession # <u>Q6ZMC9-1</u>). Predicted N-terminus: Phe 20

Molecular Characterization

Siglec-15(Phe 20 - Thr 263) Q6ZMC9-1 Poly-his

This protein carries a polyhistidine tag at the C-terminus.

The protein has a calculated MW of 28.4 kDa. The protein migrates as 33-40 kDa under reducing (R) condition (SDS-PAGE) due to glycosylation.

Endotoxin

Less than 1.0 EU per μg by the LAL method.

Purity

>90% as determined by SDS-PAGE.

Formulation

Lyophilized from 0.22 μ m filtered solution in 25 mM MES, 150 mM NaCl, pH7.5 with trehalose as protectant.

Contact us for customized product form or formulation.

Reconstitution

Please see Certificate of Analysis for specific instructions.

For best performance, we strongly recommend you to follow the reconstitution protocol provided in the CoA.

Storage


For long term storage, the product should be stored at lyophilized state at -20°C or lower.

Please avoid repeated freeze-thaw cycles.

This product is stable after storage at:

- -20°C to -70°C for 24 months in lyophilized state;
- -70° C for 12 months under sterile conditions after reconstitution.

SDS-PAGE



Human Siglec-15, His Tag on SDS-PAGE under reducing (R) condition. The gel was stained with Coomassie Blue. The purity of the protein is greater than 90%.

SEC-MALS

The purity of Human Siglec-15, His Tag (Cat. No. SG5-H52H3) is more than 85% and the molecular weight of this protein is around 60-70 kDa verified by SEC-MALS. <u>Report</u>

Bioactivity-ELISA



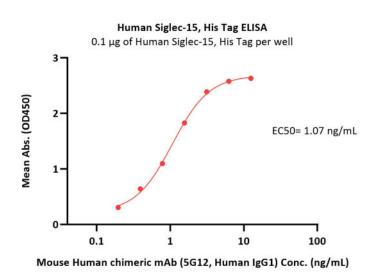
>>> www.acrobiosystems.com

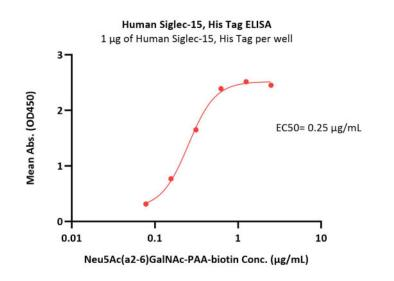
4/30/2024

Human Siglec-15 / CD33L3 Protein, His Tag (MALS verified)



Catalog # SG5-H52H3





Immobilized Human Siglec-15, His Tag (Cat. No. SG5-H52H3) at 1 μ g/mL (100 μ L/well) can bind Mouse Human chimeric mAb (5G12, Human IgG1) with a linear range of 0.2-2 ng/mL (QC tested).

Immobilized Human Siglec-15, His Tag (Cat. No. SG5-H52H3) at 10 μ g/mL (100 μ L/well) can bind Neu5Ac(a2-6)GalNAc-PAA-biotin with a linear range of 0.078-0.313 μ g/mL (Routinely tested).

Background

Siglec-15 is a DAP12-associated immunoreceptor, which belongs to the immunoglobulin superfamily and SIGLEC (sialic acid binding Ig-like lectin) family. Siglecs are cell surface proteins that bind sialic acid. They are found primarily on the surface of immune cells and are a subset of the I-type lectins. Siglec-15 consisting of immunoglobulin (Ig)-like domains, transmembrane domain and a short cytoplasmic tail. Siglec-15 is that recognizes sialylated glycans and regulates osteoclast differentiation. Siglec-15 is a potential therapeutic target for osteoporosis and plays a conserved regulatory role in the immune system of vertebrates.

Clinical and Translational Updates



>>> www.acrobiosystems.com

4/30/2024